

LETTER FROM THE CHIEF

On behalf of the dedicated men and women of the Joplin Police Department, I would like to share our annual statistical report for the year 2023. This past year saw many changes for the department, as former Chief Sloan Rowland retired in June. The department dedicated three bridges in the City of Joplin in honor of fallen heroes Officer Tim Nielson, Officer Jake Reed and Corporal Ben Cooper. Also, we welcomed Dr. Richard Pearson as our new Police Chief in December.



The Joplin Police Department, when fully staffed, employs 113 sworn officers and 53 civilian members who serve in all areas of the Police Department, including the Emergency Communications Center and City Jail, as they carry out our mission to provide the highest level of professional service and protection through leadership and partnership with the community.

The following report is a summary of important statistics from the year 2023. The total number of calls for the year increased over 18% from 2022. The year also saw a continued reduction in the number of traffic crashes by 5% within the city and a combined overall reduction of 5% in property crime and violent crime.

Our outlook for 2024 is bright, as we continue to hire and train officers to meet the needs of the community.

Chief Richard A. Pearson

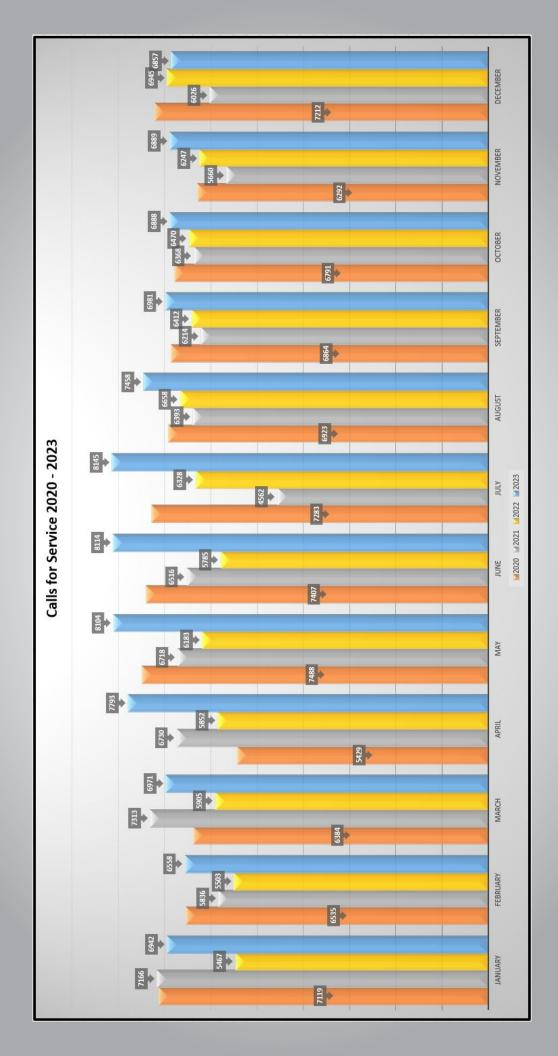


CALLS FOR SERVICE

Calls for Service 2020 - 2023							
	2020	2021	2022	2023			
January	7119	7166	5467	6942			
February	6535	5836	5503	6558			
March	6384	7313	5905	6971			
April	5429	6730	5852	7793			
May	7488	6718	6183	8104			
June	7407	6516	5785	8114			
July	7283	4562	6328	8145			
August	6923	6393	6658	7458			
September	6864	6214	6412	6981			
October	6791	6368	6470	6888			
November	6292	5660	6247	6889			
December	7212	6026	6945	6857			
TOTAL	81727	75502	73755	87700			



CALLS FOR SERVICE





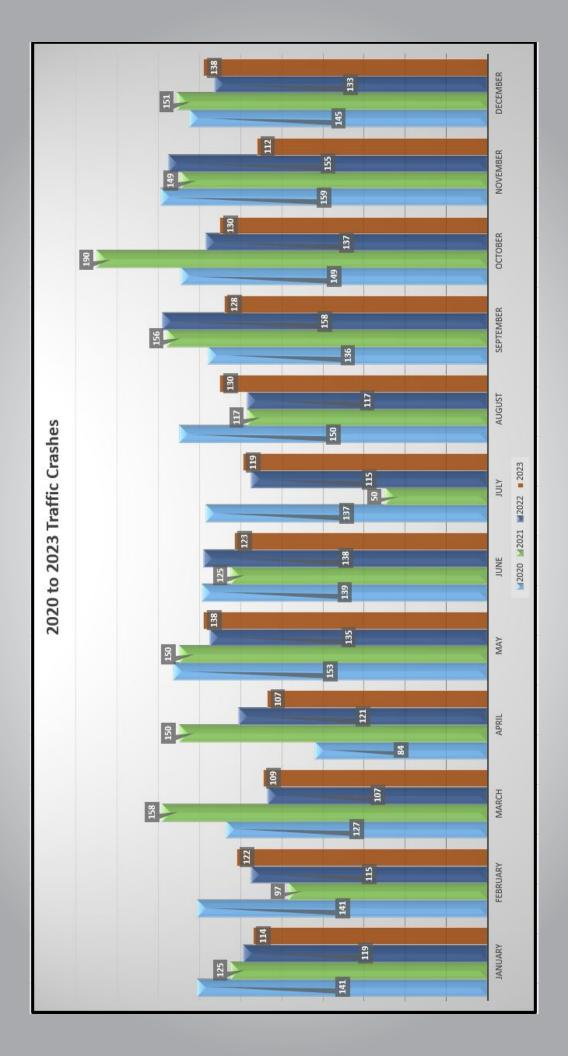
POLICE DEPARTMENT

TRAFFIC CRASHES

2020 - 2023 TRAFFIC CRASHES						
	2020	2021	2022	2023		
JANUARY	141	125	119	114		
FEBRUARY	141	97	115	122		
MARCH	127	158	107	109		
APRIL	84	150	121	107		
MAY	153	150	135	138		
JUNE	139	125	138	123		
JULY	137	50	115	119		
AUGUST	150	117	117	130		
SEPTEMBER	136	156	158	128		
OCTOBER	149	190	137	130		
NOVEMBER	159	149	155	112		
DECEMBER	145	151	133	138		
TOTAL	1661	1618	1550	1470		

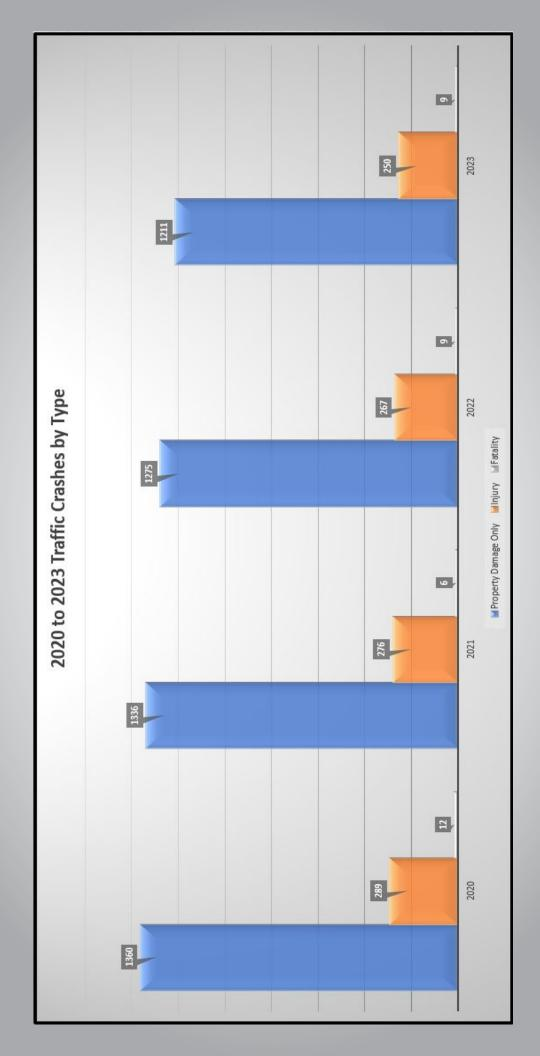


TRAFFIC CRASHES





TRAFFIC CRASHES



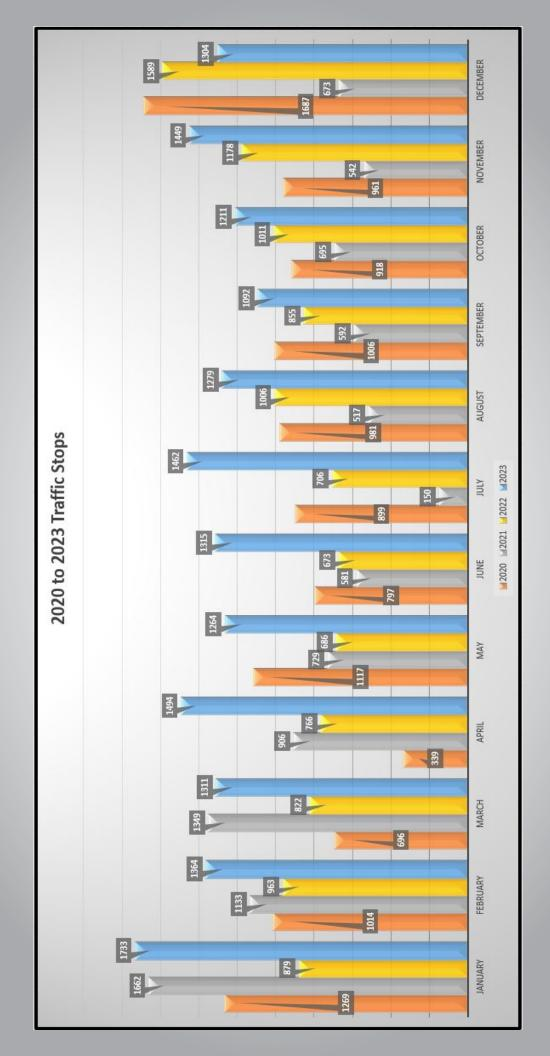


TRAFFIC STOPS

2020 - 2023 TRAFFIC STOPS						
	2020	2021	2022	2023		
JANUARY	1269	1662	879	1733		
FEBRUARY	1014	1133	963	1364		
MARCH	696	1349	822	1311		
APRIL	339	906	766	1494		
MAY	1117	729	686	1264		
JUNE	797	581	673	1315		
JULY	899	150	706	1462		
AUGUST	981	517	1006	1279		
SEPTEMBER	1006	592	855	1092		
OCTOBER	918	695	1011	1211		
NOVEMBER	961	542	1178	1449		
DECEMBER	1687	673	1589	1304		
TOTAL	11684	9529	11134	16278		



TRAFFIC STOPS



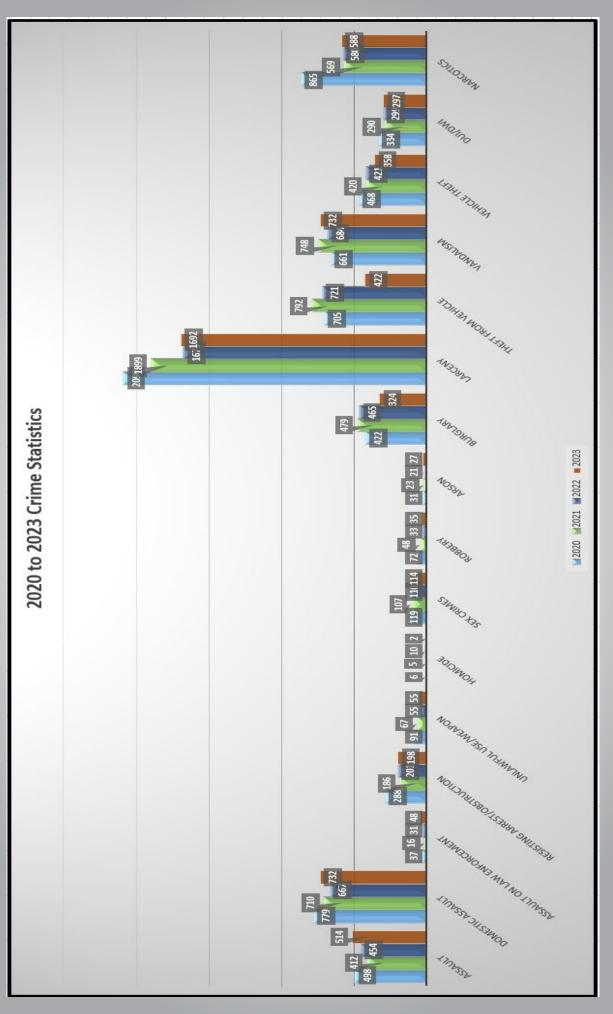


CRIME STATISTICS

2020 - 2023 CRIME STATISTICS					
2020 - 2025 CRIVIE STAT	2020	2021	2022	2023	
ASSAULT	498	412	454	514	
DOMESTIC ASSAULT	779	710	667	732	
				14.54	
ASSAULT ON LAW ENFORCEMENT	37	16	31	48	
RESISTING ARREST/OBSTRUCTION	288	186	201	198	
UNLAWFUL USE/WEAPON	91	67	55	55	
HOMICIDE	6	5	10	1	
SEX CRIMES	119	107	110	114	
ROBBERY	72	48	33	35	
TOTAL VIOLENT CRIME	1890	1551	1561	1697	
ARSON	31	23	21	27	
BURGLARY	422	479	465	324	
LARCENY	2090	1899	1675	1692	
THEFT FROM VEHICLE	705	792	721	422	
VANDALISM	661	748	684	732	
VEHICLE THEFT	468	420	421	358	
TOTAL PROPERTY CRIME	4377	4361	3987	3555	
DUI/DWI	334	290	299	297	
NARCOTICS	865	569	580	588	
TOTAL DRUG/ALCOHOL CRIME	1199	859	879	885	
TOTAL CRIME	7466	6771	6427	6138	



CRIME STATISTICS

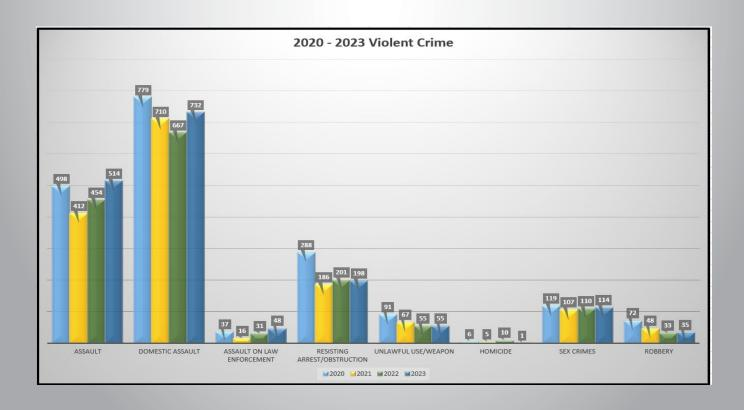




POLICE DEPARTMENT

VIOLENT CRIME

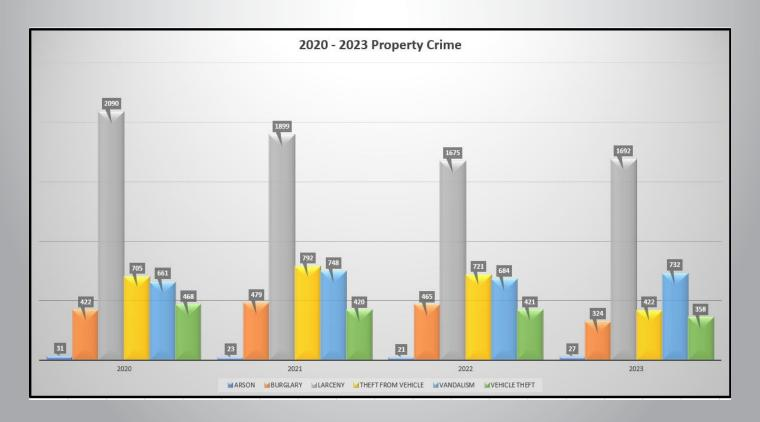
Violent Crime 2020 - 2023					
	2020	2021	2022	2023	
ASSAULT	498	412	454	514	
DOMESTIC ASSAULT	779	710	667	732	
ASSAULT ON LAW ENFORCEMENT	37	16	31	48	
RESISTING ARREST/OBSTRUCTION	288	186	201	198	
UNLAWFUL USE/WEAPON	91	67	55	55	
HOMICIDE	6	5	10	1	
SEX CRIMES	119	107	110	114	
ROBBERY	72	48	33	35	
TOTAL	1890	1551	1561	1697	





PROPERTY CRIMES

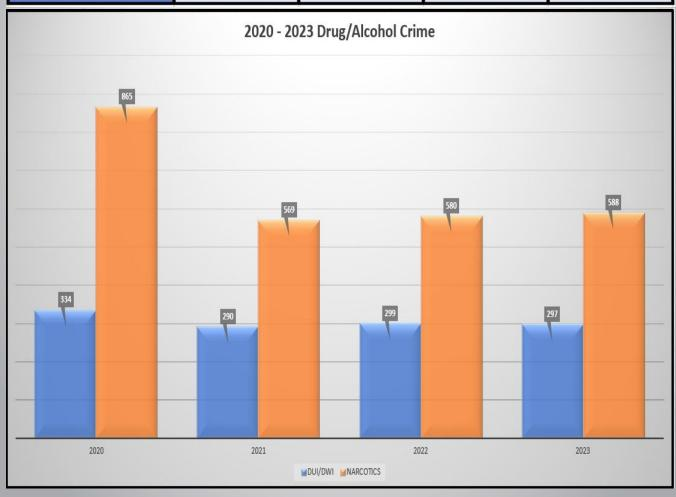
Property Crime 2020 - 2023						
	2020	2021	2022	2023		
ARSON	31	23	21	27		
BURGLARY	422	479	465	324		
LARCENY	2090	1899	1675	1692		
THEFT FROM VEHICLE	705	792	721	422		
VANDALISM	661	748	684	732		
VEHICLE THEFT	468	420	421	358		
TOTALS	4377	4361	3987	3555		





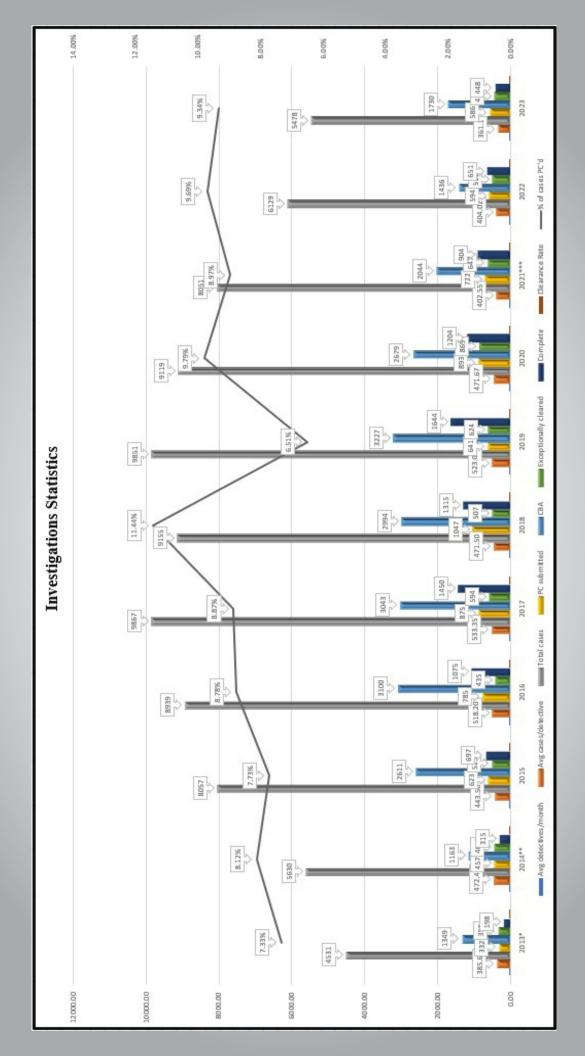
DRUG & ALCOHOL CRIMES

Drug/Alcohol Crime 2020 - 2023						
	2020	2021	2022	2023		
DUI/DWI	334	290	299	297		
NARCOTICS	865	569	580	588		
TOTAL	1199	859	879	885		





INVESTIGATIONS





POLICE DEPARTMENT